- Roland M, Torgerson D. What are pragmatic trials? *BMJ* 1998;316:285. Fayers PM, Hand DJ. Generalisation from phase III clinical trials: survival, quality of life and health economics. Lancet 1997;350:1025-7.
- Drummond MF, Stoddart GL. Economic analysis and clinical trials. Control Clin Trials 1984;5:115-28.
- Drummond MF, O'Brien B, Stoddart GL, Torrance GW. Methods for the omic evaluation of health care programs. 2nd ed. Oxford: Oxford Medical Publications, 1997.
- Sculpher MJ, Dwyer N, Byford S, Stirrat GM. Randomised trial comparing hysterectomy and transcervical endometrical resection: effect on health related quality of life and costs two years after surgery. Br J Obstet Gynaecol 1996;103:142-9.
- Altman DG, Gore SM, Gardner MJ, Pocock SJ. Statistical guidelines for contributors to medical journals. BMJ 1983;286:1489-93.
- Bradley JV. Distribution-free statistical tests. Englewood Cliffs, NJ: Prentice-
- Altman DG. Practical statistics for medical research. London: Chapman and
- Sheppard S, Harwood D, Gray A, Vessey M, Morgan P. Randomised controlled trial comparing hospital at home care with inpatient hospital care. II: cost minimisation analysis. BMJ 1998;316:1791-6.
- 10 Briggs AH, Gray AM. Handling uncertainty in economic evaluations of healthcare interventions. BMJ 1999;319:635-8.
- 11 Creed F, Mbaya P, Lancashire S, Tomenson B, Williams B, Holmes S. Cost effectiveness of day and inpatient psychiatric treatment: results of a randomised controlled trial. *BMJ* 1997;314:1381-5.
- 12 Tyrer P, Evans K, Gandhi N, Lamont A, Harrison-Read P, Johnson T. A randomised controlled trial of two models of care for discharged psychiatric patients. BMJ 1998;316:106-9.
- 13 Klaber Moffett J, Torgerson D, Bell-Syer S, Jackson D, Llewlyn-Phillips H, Farrin A, et al. Randomised controlled trial of exercise for low back pain: clinical outcomes, costs, and preferences. BMJ 1999;319:279-83.
- 14 Barber JA, Thompson SG. Analysis and interpretation of cost data in randomised controlled trials: review of published studies. BMJ 1998;317:1195-200.
- 15 Coyle D. Statistical analysis in pharmacoeconomic studies: a review of current issues and standards, Pharmacoeconomics 1996:9:506-16.

- 16 Rutten-van Molken MP, van Doorslaer EK, van Vliet RC. Statistical analy sis of cost outcomes in a randomized controlled clinical trial. Health Econ 1994;3:333-45.
- 17 Gray AM, Marshall M, Lockwood A, Morris J. Problems in conducting economic evaluations alongside clinical trials. Lessons from a study of case management for people with mental disorders. Br J Psychiatry 1997:170:47-52.
- 18 Briggs A. Gray A. The distribution of health care costs and their statistical analysis for economic evaluation. J Health Serv Res Policy 1998;3:233-45.
- 19 Knapp M, Marks I, Wolstenholme J, Beecham J, Astin J, Audini B, et al. Home-based versus hospital-based care for serious mental illness: controlled cost-effectiveness study over four years. Br J Psychiatry 1998:172:506-12.
- 20 Efron B. Tibshirani RI. An introduction to the bootstrap. New York: Chapman and Hall, 1993.
- 21 Barber JA, Thompson SG. Analysis of cost data in randomised trials: an application of the non-parametric bootstrap. Stat Med (in press).
- 22 Desgagne A, Castilloux A, Angers J, LeLorier J. The use of the bootstrap statistical method for the pharmacoeconomic cost analysis of skewed data. *Pharmacoeconomics* 1998;13:487-97.
- 23 Evans K, Tyrer P, Catalan J, Schmidt U, Davidson K, Dent J, et al. Manualassisted cognitive-behaviour therapy (MACT): a randomised controlled trial of a brief intervention with bibliotherapy in the treatment of recurrent deliberate self-harm. Psychol Med 1999;29:19-25.
- 24 Lambert CM, Hurst NP, Forbes JF, Lochhead A, Macleod M, Nuki G. Is day care equivalent to inpatient care for active rheumatoid arthritis? Randomised controlled clinical and economic evaluation. BMJ 1998;316:965-9.
- 25 UK Small Aneurysm Trial Participants. Health service costs and quality of life for early elective surgery or ultrasonographic surveillance for small aortic aneurysms. Lancet 1998;352:1656-60.
- 26 Armitage P, Berry G. Statistical methods in medical research. 2nd ed. Oxford: Blackwell Scientific, 1987.

(Accepted 13 December 1999)

Income inequality and mortality: importance to health of individual income, psychosocial environment, or material conditions

John W Lynch, George Davey Smith, George A Kaplan, James S House

Department of Epidemiology, School of Public Health, University of Michigan, 109 Observatory Street, Ann Arbor, MI 48109-2029, USA

John W Lynch assistant professor George A Kaplan chair

Survey Research Center, Institute for Social Research, University of Michigan James S House

Department of Social Medicine. University of Bristol, Bristol BS8 2PR George Davey Smith

Correspondence to: J W Lynch jwlynch@sph. umich.edu

BMI 2000:320:1200-4

Studies on the health effects of income inequality have generated great interest. The evidence on this association between countries is mixed, 1-4 but income inequality and health have been linked within the United States,⁵⁻¹¹ Britain,¹² and Brazil.¹³ Questions remain over how to interpret these findings and the mechanisms involved. We discuss three interpretations of the association between income inequality and health: the individual income interpretation, the psychosocial environment interpretation, and the neomaterial interpretation.

Methods

We reviewed the literature through traditional and electronic means and supplemented this with correlational analyses of gross domestic product and life expectancy and of income inequality and mortality trends based on data from the World Bank,14 the World Health Organization,15 and two British sources.16 17

The individual income interpretation

According to the individual income interpretation, aggregate level associations between income inequality and health reflect only the individual level association between income and health. The curvilinear relation between income and health at the individual level¹⁸ is

Summary points

Income inequality has generally been associated with differences in health

A psychosocial interpretation of health inequalities, in terms of perceptions of relative disadvantage and the psychological consequences of inequality, raises several conceptual and empirical problems

Income inequality is accompanied by many differences in conditions of life at the individual and population levels, which may adversely influence health

Interpretation of links between income inequality and health must begin with the structural causes of inequalities, and not just focus on perceptions of that inequality

Reducing health inequalities and improving public health in the 21st century requires strategic investment in neo-material conditions via more equitable distribution of public and private resources

chair

a sufficient condition to produce health differences between populations with the same average income but different distributions of income.^{3 20} This interpretation assumes that determinants of population health are completely specified as attributes of independent individuals and that health effects at the population level are merely sums of individual effects.^{21 22} In contrast, research on income inequality recognises that there may also be important contextual determinants of health. To understand these potential multilevel effects, analyses are needed that use measures of income distribution and individual income to examine health differences across individuals and aggregated units.

In examinations of health differences among individuals, contextual health effects of income distribution have remained after adjustment for individual income in most studies⁸⁻¹¹—but not all.²³ Not surprisingly, these studies found that individual income was more strongly related to individual differences in health than to income distribution. Only one study has examined the role of individual income and income distribution on health differences among aggregated units: Wolfson and colleagues used a simulation technique to explore the contribution of individual income to aggregate health differences.²⁴ They showed that the individual mechanism explained only a modest proportion of the observed aggregate variation in mortality at the level of US states.

Though empirical tests of this hypothesis indicate that the association between income and health at the individual level is important in understanding differences in health between individuals, they also indicate that individual income may be less important in understanding variation in health across aggregated units. Policies on wages, investments, and taxes help determine the extent of unequal income distribution across the population, and this distribution then influences individual incomes. The statistical adjustment for individual income reveals an important pathway linking aggregate income inequality and individual health—but it may also encourage underestimation of the overall population effects of unequal income distribution.

The psychosocial environment interpretation

The psychosocial environment interpretation proposes that psychosocial factors are paramount in understanding the health effects of income inequality. Wilkinson has argued that income inequality affects health through perceptions of place in the social hierarchy based on relative position according to income.²⁵ Such perceptions produce negative emotions such as shame and distrust that are translated "inside" the body into poorer health via psycho-neuro-endocrine mechanisms and stress induced behaviours such as smoking. Simultaneously, perceptions of relative position and the negative emotions they foster are translated "outside" the individual into antisocial behaviour, reduced civic participation, and less social capital and cohesion within the community. In this way, perceptions of social rank-indexed by relative income-have negative biological consequences for individuals and negative social consequences for how

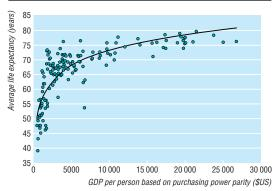
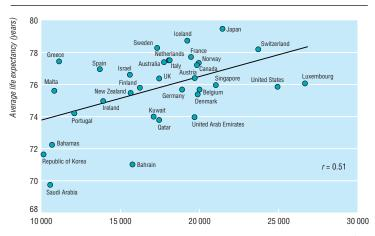


Fig 1 Gross domestic product per person in US dollars (adjusted for purchasing power parity) and life expectancy in 155 countries, circa 1993

individuals interact. Perceptions of relative income thus link individual and social pathology.

Wilkinson's demonstration that absolute income was unrelated (r=0.08) to health among developed countries has been important in staking a claim for this psychosocial theory of health inequalities.²⁶ Figures 1 and 2 show the association between gross domestic product per person and life expectancy for 155 countries and for the 33 countries where gross domestic product was greater than \$10 000—the cut-off used by Wilkinson.²⁶ Our results, however, include data for all the countries above \$10 000, not a selection of some countries in the Organisation for Economic Cooperation and Development as used by Wilkinson. The correlation between life expectancy and gross domestic product per person in the complete sample is r = 0.51(P=0.003). Thus the association between absolute income and life expectancy among wealthier countries depends on which countries are included.

For 15 developed countries with comparable income inequality data, Lynch and colleagues showed that indicators of social capital, such as trust and belonging to and volunteering for community organisations, were all much more strongly related to gross domestic product per person than to income inequality.²⁷ Diener and colleagues showed that absolute income was a



GDP per person based on purchasing power parity (\$US)

Fig 2 Gross domestic product per person in all 33 countries with GDP/person greater than \$10,000

better predictor of subjective wellbeing than relative income, and concluded that "exposure in natural settings to others who are better off will not automatically influence one's moods in a negative way."28 In other analyses, social capital measured as trust and organisational membership mediated the cross sectional association between income inequality and mortality in US states.²⁹ However, this association is difficult to interpret given that time series analyses of data from the same source show little decline in levels of trust, fairness, and helpfulness from the mid-1960s to 1994.³⁰ The psychosocial hypothesis would lead to the expectation that these indicators of social capital should have deteriorated during this period of unprecedented increases in income inequality. In sum then, a broader consideration of relevant research raises questions about the evidence used to exclude absolute income and material conditions, and about the evidence in favour of a mainly psychosocial interpretation of health inequalities.

Areas of concern

We do not deny negative psychosocial consequences of income inequality, but we argue that interpretation of links between income inequality and health must begin with the structural causes of inequalities, and not just focus on perceptions of that inequality.^{27 31-35} In this regard, the psychosocial interpretation raises several areas of concern.

Firstly, it conflates the structural sources with the subjective consequences of inequality and reinforces the impression that the impact of psychosocial factors on health can be understood without reference to the material conditions that structure day to day experience.³⁶ The structural, political-economic processes that generate inequality exist before their effects are experienced at the individual level.

Secondly, it underplays the ambiguous health consequences of tightknit social networks and greater social cohesion. Strong social networks can be coercive and can be sources of strain as well as support in relationships. In some contexts, network ties function to enhance health; in others they can be detrimental (S Kunitz, unpublished data).

Thirdly, a shallow definition of social cohesion or capital as informal social relations limits its potential relevance for public health.²⁷ In health research, social cohesion and capital have been discussed as horizontal social relations, ignoring the crucial role that vertical, institutional social relations (political, economic, legal) play in structuring the environments in which informal relations play out.^{27 37 38}

Finally, the psychosocial interpretation encourages understanding of psychosocial health effects in a vacuum. Although clearly not intended by its proponents, a decontextualised psychosocial approach can be appropriated for regressive political agendas, leading to claims that we lack the social cohesion of the past; that problems of poor and minority communities are really a result of deficits of strong social networks; and that local communities must solve their own problems. There has been little discussion of the possibility that focusing on what materially and politically disenfranchised communities can do for themselves may be akin to victim blaming at the community level that reinforces low expectations for structural change.

The neo-material interpretation

The neo-material interpretation says that health inequalities result from the differential accumulation of exposures and experiences that have their sources in the material world. Under a neo-material interpretation, the effect of income inequality on health reflects a combination of negative exposures and lack of resources held by individuals, along with systematic underinvestment across a wide range of human, physical, health, and social infrastructure.^{3 5 7 32} An unequal income distribution is one result of historical, cultural, and political-economic processes. These processes influence the private resources available to individuals and shape the nature of public infrastructureeducation, health services, transportation, environmental controls, availability of food, quality of housing, occupational health regulations-that form the "neomaterial" matrix of contemporary life. In the US, higher income inequality is significantly associated with many aspects of infrastructure—unemployment, health insurance, social welfare, work disability, educational and medical expenditure, and even library books per capita.5

Thus income inequality per se is but one manifestation of a cluster of neo-material conditions that affect population health. This implies that an aggregate relation between income inequality and health is not necessary—associations are contingent on the level and distribution of other aspects of social resources. If income inequality is less linked to investments in health related public infrastructure, the aggregate level association between income inequality and health may break down. In fact, recent evidence from Canada supports this view.⁴⁰ This is in contrast to the psychosocial hypothesis, which implies a universal association. Perceptions of relative position will always be present, regardless of the actual living conditions for those at the bottom of the social hierarchy. Evidence from animal studies on the role of social hierarchy itself in generating health differences has been used to support this aspect of the psychosocial hypothesis.²⁵ Health effects of social hierarchy in animals are, however, contingent on relations between social position and material living conditions such as availability of food, water, and space. Sapolsky, an eminent primate researcher, has recently proclaimed that "it seems virtually meaningless to think about the physiological correlates of rank outside the context of a number of other modifiers-the sort of society in which the rank occurs."41

A metaphor

To appreciate how neo-material conditions can influence health, it may be useful to consider the metaphor of airline travel. Differences in neo-material conditions between first and economy class may produce health inequalities after a long flight. First class passengers get, among other advantages such as better food and service, more space and a wider, more comfortable seat that reclines into a bed. First class passengers arrive refreshed and rested, while many in economy arrive feeling a bit rough. Under a psychosocial interpretation, these health inequalities are due to negative emotions engendered by perceptions of relative disadvantage. Under a neo-material interpretation,

people in economy have worse health because they sat in a cramped space and an uncomfortable seat, and they were not able to sleep. The fact that they can see the bigger seats as they walk off the plane is not the cause of their poorer health. Under a psychosocial interpretation, these health inequalities would be reduced by abolishing first class, or perhaps by mass psychotherapy to alter perceptions of relative disadvantage. From the neo-material viewpoint, health inequalities can be reduced by upgrading conditions in economy class. Of course, this simplistic metaphor assumes that conditions in first class and economy class are independent—in the real world, improvements in economy are often resisted by those able to travel first class.

Examples from India and Britain

Cross nationally, higher levels of social expendituresmarkers of neo-material conditions-are associated with greater life expectancy, lower maternal mortality, and a smaller proportion of low birthweight babies.⁴² Thus, strategic social investment may be important in determining health differences between countries. Interpretation of health differences between and within countries should be based on a historical view of social conditions and policies. Consider, for example, the widely discussed favourable health situation in Kerala state, India. 43 Despite low individual income the infant mortality, maternal mortality, childhood mortality, and overall mortality in Kerala are better than in other Indian states and approach levels in richer, industrialised countries. Greater redistributive actions of the Kerala government over recent decades have been viewed as the phenomenon underlying this. It is also the case, however, that the social and cultural basis for these favourable health outcomes can be traced to over a century of social activities that have promoted greater gender equality, education, and general public investment in human resources.44

In Britain, income inequality increased greatly from the mid-1970s to the 1990s, but mortality in middle age and at older ages declined dramatically. Correlations between income inequality and mortality range from r = -0.76 for men aged 55-64 to r = -0.86for women aged 45-54 (fig 3). Understanding the rapid decline in mortality in middle age against a background of escalating income inequality in Britain may require consideration of earlier social investments. Expansion of the welfare state, educational opportunities, and introduction of the NHS had positive influences in early life for those cohorts in which mortality is currently declining, and social circumstances in early life can have important long term effects on later risk of death. 45 46 Such findings encourage a view that health in adulthood is the outcome of socially patterned processes acting across the entire life course. 47 This perspective would lead to attention being paid to how income inequality-and the broader social processes which income inequality indexes-influences health across the life course of successive cohorts. In several countries, the burden of increased income inequality has fallen disproportionately on poor households containing young children, and this may lead to poor health outcomes in the future. 45-48

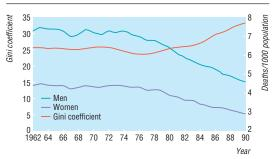


Fig 3 Income inequality (Gini coefficient) and mortality in men and women aged 45-54 in Britain, 1962 to 1990

Conclusions

A combination of the individual income and neomaterial interpretations is a better fit to the available evidence on income inequality and health, is more comprehensive, and has greater potential to inform interventions that advance public health and reduce inequalities. The psychosocial environment interpretation focuses attention on aspects of personal psychological functioning such as trust, respect, and support. It is hard to understand how this emphasis on psychological functioning and informal interpersonal relations would serve as a basis for a public policy agenda to reduce health inequalities. The neo-material interpretation is an explicit recognition that the political and economic processes that generate income inequality influence individual resources and also have an impact on public resources such as schooling, health care, social welfare, and working conditions. It is strategic investments in neo-material conditions via more equitable distribution of public and private resources that are likely to have the most impact on reducing health inequalities and improving public health in both rich and poor countries in the 21st century.

The idea for this paper arose from a meeting of invited participants who discussed the effects of income inequality on health in June 1998 at the University of Michigan School of Public Health. The meeting was sponsored by the University of Michigan Initiative on Inequalities in Health; the Survey Research Center at the University of Michigan; the Health Institute at the New England Medical Center; the Canadian Institute for Advanced Research Population Health Program, and the Population Health Program at the University of Texas at Houston, Health Sciences Center.

Funding: JSH was supported by a health investigator award from the Robert Wood Johnson Foundation. The other authors received no funding for this research.

Competing interests: None declared.

- 1 Wilkinson RG. Income distribution and life expectancy. *BMJ* 1992;304:165-8.
- 2 Judge K. Income distribution and life expectancy: a critical appraisal. BMJ 1995;311:1282-5.
- 3 Lynch JW, Kaplan GA. Understanding how inequality in the distribution of income affects health. J Health Psychol 1997;2:297-314.
- 4 Judge K, Mulligan J, Benzeval M. Income inequality and population health. Soc Sci Med 1998;46:567-79.
- 5 Kaplan GA, Pamuk ER, Lynch JW, Cohen RD, Balfour JL. Inequality in income and mortality in the United States: analysis of mortality and potential pathways. BMJ 1996;312:999-1003.
- 6 Kennedy BP, Kawachi I, Prothrow-Stith D. Income distribution and mortality: cross sectional ecological study of the Robin Hood index in the United States. BMJ 1996;312:1004-7.
- 7 Lynch JW, Kaplan GA, Pamuk E, Cohen RD, Heck K, Balfour JL, et al. Income inequality and mortality in metropolitan areas of the United States. Am J Public Health 1998;88:1074-80.
- 8 Daly M, Duncan G, Kaplan GA, Lynch JW. Macro-to-micro linkages in the inequality-mortality relationship. *Milbank Mem Fund Q* 1998;76:315-39.

- 9 Waitzman NJ, Smith KR. Separate but lethal: the effects of economic segregation on mortality in metropolitan America. Milbank Mem Fund Q 1998;76:341-73.
- 10 Kennedy BP, Kawachi I, Glass R, Prothrow-Stith D. Income distribution, socioeconomic status, and self rated health in the United States: multilevel analysis. BMJ 1998;317:917-21.
- Soobader M-J, LeClere FB. Aggregation and the measurement of income inequality: effects on morbidity. Soc Sci Med 1999;48:733-44.
 Stainstreet D, Scott-Samuel A, Bellis MA. Income inequality and mortality
- 12 Stainstreet D, Scott-Samuel A, Bellis MA. Income inequality and mortal in England. J Public Health Med 1999;21:205-7.
- 13 Szwarcwald CL, Bastos FI, Viacava F, de Andrade CL. Income inequality and homicide rates in Rio de Janeiro, Brazil. Am J Public Health 1999;8:45-80.
- 14 World Bank Development Indicators CD-ROM. Washington DC: World Bank, 1997.
- 15 WHO Statistical Database. www.who.int/whosis/hfa/countries/index.html (accessed June 1999).
- index.html (accessed June 1999).
 16 Goodman A, Webb S. For richer, for poorer. The changing distribution of income in the UK. London: Institute for Fiscal Studies, 1994.
- 17 Charlton J, Murphy M. The health of adult Britain 1841-1994. London: HMSO 1994.
- 18 Backlund E, Sorlie PD, Johnson NJ. The shape of the relationship between income and mortality in the United States: evidence from the national longitudinal mortality study, *Ann Epidemiol* 1996;6:1-9.
- 19 Ecob R, Davey Smith G. Income and health: what is the nature of the relationship? Soc Sci Med 1999;48:693-705.
- 20 Gravelle H. How much of the relation between population mortality and unequal distribution of income is a statistical artefact? BMJ 1998:316:382-5.
- 21 Koopman JS, Lynch JW. Individual causal models and population systems models in epidemiology. *Am J Public Health* 1999;89:1170-5.
- 22 Diez-Roux AV. Bringing context back into epidemiology: variables and fallacies in multilevel analysis. Am J Public Health 1998;88:216-22.
- 23 Fiscella K, Franks P. Poverty or income inequality as predictor of mortality: longitudinal cohort study. BMJ 1997;314:1724-7.
- 24 Wolfson M, Kaplan GA, Lynch JW, Ross N, Backlund E. The relation between income inequality and mortality is not a statistical artefact. *BMJ* 1999;319:953-7.
- 25 Wilkinson RG. Unhealthy societies: the afflictions of inequality. London: Routledge, 1996.
- 26 Wilkinson RG. Health inequalities: relative or absolute material standards. BMJ 1997;314:591-5.
- 27 Lynch JW, Due P, Muntaner C, Davey Smith G. Social capital—is it a good investment strategy for public health? J Epidemiol Community Health (in press).
- 28 Diener E, Diener M, Diener C. Factors predicting the subjective well-being of nations. J Pers Soc Psychol 1995;69:851-64.
- 29 Kawachi I, Kennedy BP, Lochner K, Prothrow-Stith D. Social capital, income inequality, and mortality. Am J Public Health 1997;87:1491-9.
- 30 Smith, T. Factors relating to misanthropy in contemporary American society. Soc Sci Res 1997;26:170-96.

- 31 Davey Smith G, Egger M. Commentary: understanding it all—health, meta-theories, and mortality trends. BMI 1996;313:1584-5.
- 32 Davey Smith G. Income inequality and mortality: why are they related? Income inequality goes hand in hand with underinvestment in human resources. BMI 1996;312:987-8.
- 33 Muntaner C, Lynch JW. Income inequality and social cohesion versus class relations: a critique of Wilkinson's neo-Durkheimian research program. Int J Health Serv 1999;29:59-81.
- 34 Muntaner C, Lynch JW, Oates G. The social class determinants of income inequality and social cohesion. Int J Health Serv 1999;29:699-732.
- 35 Newman KS. No shame in my game: the working poor in the inner city. New York: Knopf, 1999.
- 36 Lynch JW. Income inequality and health: expanding the debate. Soc Sci Med (in press).
- 37 Woolcock M. Social capital and economic development: toward a theoretical synthesis and policy framework. Theory and Society 1998;27:151-208.
- 38 Szreter S. A new political economy for New Labour—the importance of social capital. *Renewal* 1999;7:30-44.
- 39 Wainwright D. The political transformation of the health inequalities debate. Crit Soc Policy 1996;49:67-82.
- 40 Ross NA, Wolfson MC, Dunn JR, Berthelot J-M, Kaplan GA, Lynch JW. Relation between income inequality and mortality in Canada and in the United States: cross sectional assessment using census data and vital statistics. BMJ 2000;320:898-902.
- 41 Sapolsky RM. Hormonal correlates of personality and social contexts: from non-human to human primates. In: Panter-Brick C, Worthman CM, eds. Hormones, health and behavior. New York: Cambridge University Press, 1999;18-46.
- 42 Gough I, Thomas T. Why do levels of human welfare vary among nations? Int J Health Serv 1994;24:715-48.
- 43 World Bank. Improving women's health in India. Washington, DC: World Bank, 1996.
- 44 Kabir M, Krishnan TN. Social intermediation and health change: lessons from Kerala. In: Das Gupta M, Chen LC, Krishnan TN, eds. Health, poverty and development in India. Delhi: Oxford University Press, 1996.
- 45 Davey Smith G, Hart C, Blane D, Gillis C, Hawthorne V. Lifetime socioeconomic position and mortality: prospective observational study. BMJ 1997;314:547-52.
- 46 Davey Smith G, Hart C, Blane D, Hole D. Adverse socioeconomic circumstances in childhood and mortality: prospective observational study. BMJ 1998;316:1631-5.
- 47 Lynch JW, Kaplan GA, Salonen JT. Why do poor people behave poorly? Variations in adult health behaviour and psychosocial characteristics, by stage of the socioeconomic lifecourse. Soc Sci Med 1997;44:809-20.
- 48 Lynch JW, Kaplan GA. Socioeconomic position. In: Berkman LF, Kawachi I, eds. Social epidemiology. New York: Oxford University Press (in press).

(Accepted 22 February 2000)

A memorable afternoon

Fifty five years later

A February afternoon in medical outpatients. Seventeen follow ups and six new patients. And there was a new senior house officer (SHO) to show the ropes to. A German, from Dresden. Very nice chap, unusually curious about war time England. Yes, there had been some excitement in this fenland market town about one particular incident at that time. In fact, one of the clinic patients expected that day had previously told me about it. Billy B had been on antiaircraft duty in Grantham in 1942 defending a tank factory. They had seen almost no action, but one night a stray German bomber on the way home from Coventry had famously been hit by flak from Billy B's unit, forcing it to lose height gradually, jettison bombs, and crash land 32 miles later, in a field just north of this town.

Billy came in and confirmed his story. Apparently, the German crew had all jumped safely from the wrecked Dornier to the ground. Some locals arrived. The crew made no effort to run off, instead taking care to shepherd people away from the burning plane and the risk of exploding ammunition. Then, in a reversal of roles the crew had been arrested by a constable and the civil defence, with a truncheon and pitch forks. It turned out that the pilot spoke some English and had visited Boston before the war. His family knew the proprietor of the White Hart Hotel, George M, who was summoned as an intermediary.

Outpatients continued, and later on the list was Jim M, son of George. Jim added that the captives had been taken for the rest of that night to the cells in the Guildhall, where the Pilgrim Fathers had been held 300 years earlier. He also told us exactly where the

plane had come down, in a field backing on to Mrs L's back garden.

Half an hour passed in the clinic and the same Mrs L was shown in by the sister. She emphasised how considerate the Germans had been, looking after bystanders who did not see the danger. Mrs L had been in bed when the bomber came down and watched the flames from her window. She and her husband still live there.

Afterwards the SHO and I reflected on the coincidences that had brought these people to one outpatient clinic, 55 years after the events in the wheat field on the edge of town. The clinic nurse, Sister Janet, chipped in. There was more. As a toddler her husband had been orphaned by a stick of bombs in Grantham, dropped by this same plane after being hit by Billy B's antiaircraft guns. The SHO and I sipped our tea silently for a few moments before I finished my letters.

Martin Fairman consultant physician, Boston, Lincolnshire

We welcome articles of up to 600 words on topics such as *A memorable patient, A paper that changed my practice, My most unfortunate mistake,* or any other piece conveying instruction, pathos, or humour. If possible the article should be supplied on a disk. Permission is needed from the patient or a relative if an identifiable patient is referred to. We also welcome contributions for "Endpieces," consisting of quotations of up to 80 words (but most are considerably shorter) from any source, ancient or modern, which have appealed to the reader.