GREAT

Dr Louise Younie, m.l.a.Younie@qmul.ac.uk
Dr Will Spiring r.w.spiring@qmul.ac.uk

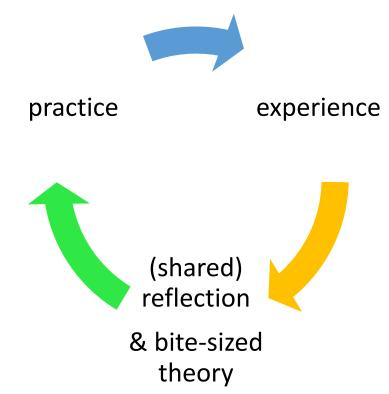


Aims

- Promote learner led models of teaching
- Build confidence as student-centered educator
- Develop educational ambassadors within primary care

Overview

Process – practitioner development



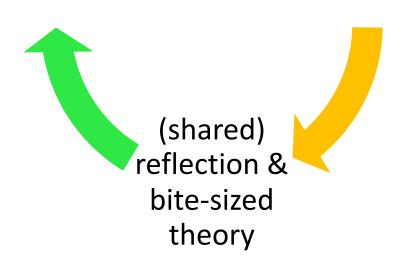
Methods

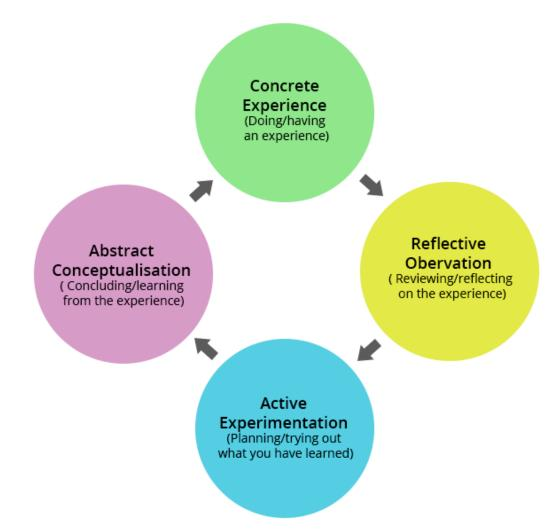
- Shared reflection F2F/whatsapp
- Sharing best practice
- Small group
- Large group
- Role play with each other
- Role play with students
- Bitesize: educational theory
- Reading/sharing educator resources

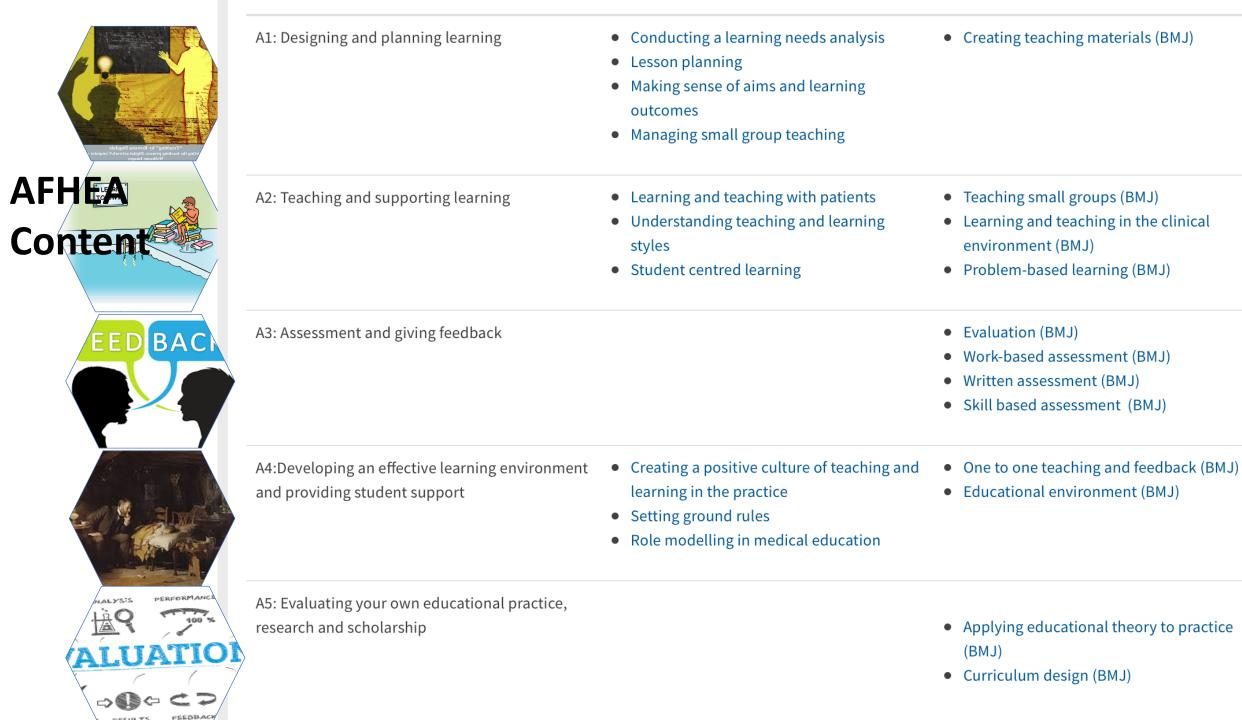
Bite-sized

Kolb









The start- your experience so far.....

- In 2's or 3's:
- Think of a teacher who at some point in your life really inspired you?
- What about them or their teaching left a lasting impression?
- Are you carrying any 'baggage' (may be less positive experiences) from your own teaching or learning
- Introductions and sharing of ideas

11VSTR 11V

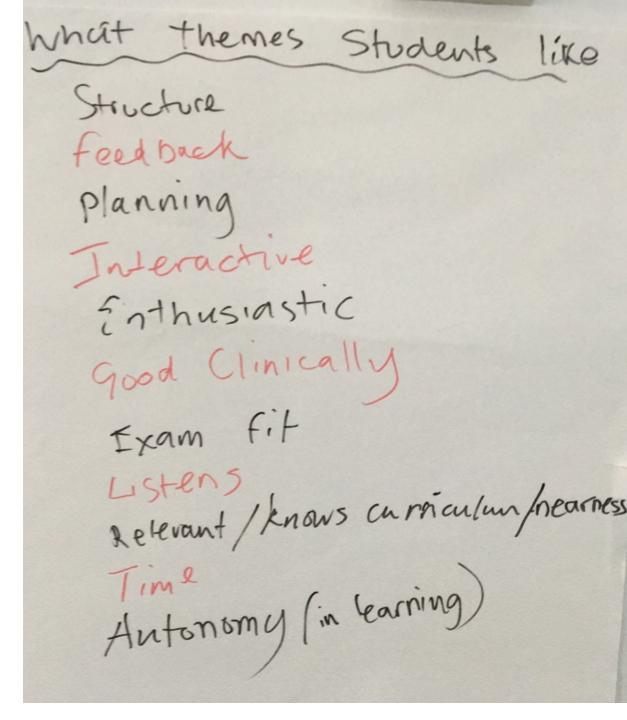
- · Sticking with it
- · Challenges
- · Praise (when clid well)
- · Find out about your needs
- · Well prepared
- . Human dimension
- · 2 way "umbilical cord"
- · Exposes self / vulnerability
- · Honesty
- · Passion/Enthusiastic

- · Sense of Humori
- . Mutual respect
- . Sensitive in critique
- · role model/lead by example
- · Simplicity

Student voice

Look at student nominations:

- What themes do you see (2017/2018)?
- What behaviours do you want to show yourselves?



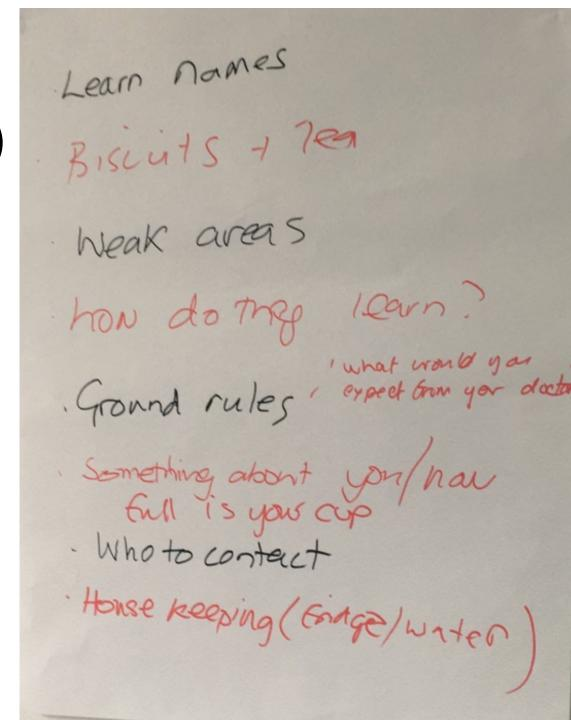
Learning needs analysis

 What developmental needs would you like to be addressing as educators to support your work with students?



Student induction (into practice/session)

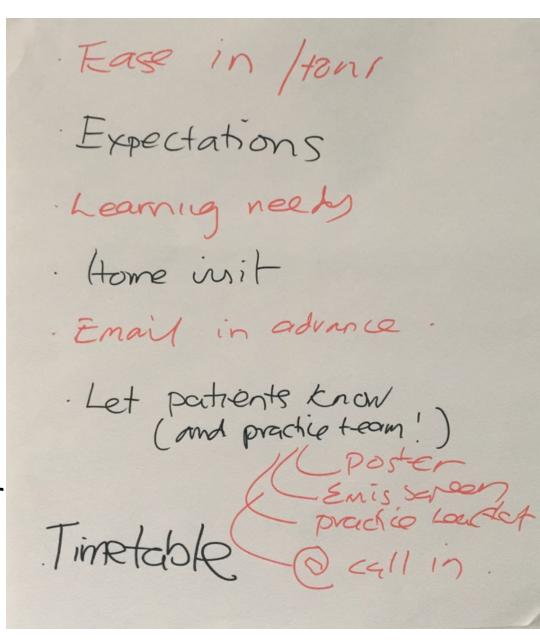
- 2 mins as individual to write down what you will do with first meeting with students (induction into practice or into session).
- How will you:
 - set the tone?
 - set the practice scene?
 - prepare students for being in general practice?



Student induction

(into practice/session)

- 2 mins as individual to write down what you will do with first meeting with students (induction into practice or into session).
- How will you:
 - set the tone?
 - set the practice scene?
 - prepare students for being in general practice?
- Pair up and address preparation of either
 - Student
 - Patient
 - Practice



www.gptutorbartsandthelondon.org

Placements that students love

Student tweet

Blown away by Day 1 of paediatrics placement. In the first hour we were told by consultant:

- 1. We want to get to know you + support you as individuals
- 2. Never apologise for showing emotion. Always an open door if you want to talk
- 3. Each of you is a valuable member of the team

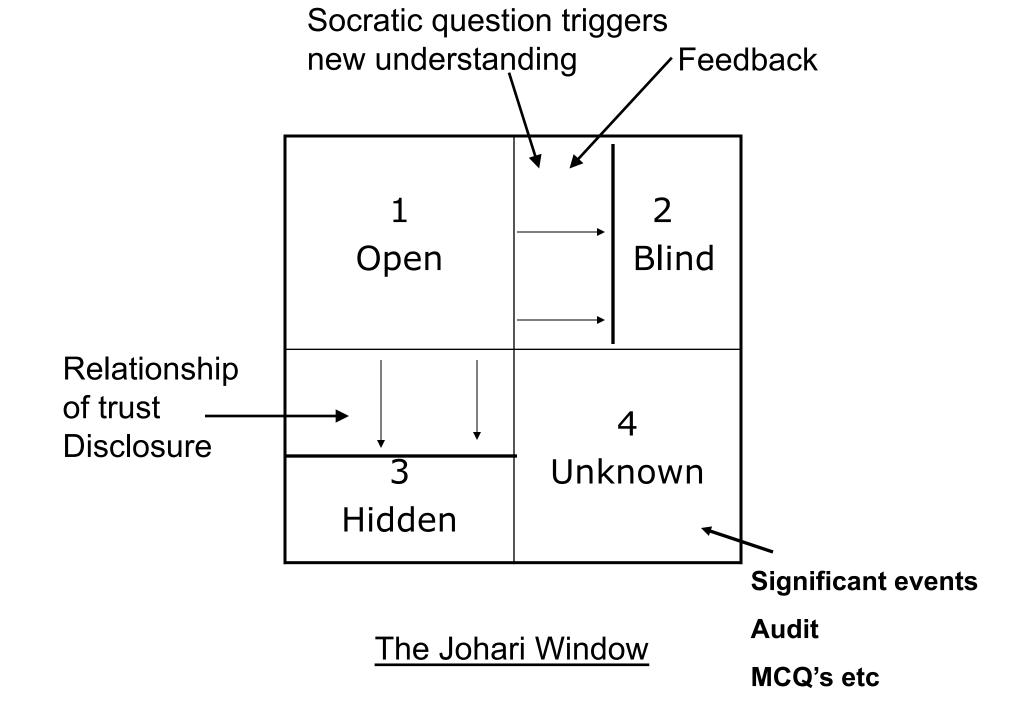
Imagine you have your first meeting with a student

How do begin to understand their learning needs?



Commonly used Learning needs tools





Knowles' 4 principles of Adult Learners

- Adults need to be involved in the planning and evaluation of their instruction.
- Experience (including mistakes) provides the basis for the learning activities.
- Adults are most interested in learning subjects that have immediate relevance and impact to their job or personal life.
- Adult learning is problem-centered rather than content-oriented. (Kearsley, 2010)

Knowles' 5 Assumptions Of Adult Learners

Self-Concept

As a person matures his/her self concept moves from one of being a dependent personality toward one of being a self-directed human being.

Adult Learner Experience

As a person matures he/she accumulates a growing reservoir of experience that becomes an increasing resource for learning.

Readiness to Learn

As a person matures his/her readiness to learn becomes oriented increasingly to the developmental tasks of his/her social roles.

Orientation to Learning

As a person matures his/her time perspective changes from one of postponed application of knowledge to immediacy of application. As a result his/her orientation toward learning shifts from one of subject- centeredness to one of problem centeredness.

Motivation to Learn

As a person matures the motivation to learn is internal (Knowles 1984:12).

Which years are you teaching?

• www.gptutorbartsandthelondon.org

Educator resources

- BMJ educator series
- Australian Teaching on the Run series
 https://www.nwpgmd.nhs.uk/resources/teaching-run-tips-series
- Bradfordvts https://www.bradfordvts.co.uk/teaching-learning/trainers-tool-kit/
- Journals https://qmplus.qmul.ac.uk/mod/page/view.php?id=794092
- Twitter

• ...He always finds enough patients for us to visit in pairs, plus back-ups in case of any dropouts. He makes itineraries for each day, and always sends us an email a few days before, highlighting the learning objectives, topics for our individual presentations, and what he hopes we will get out of the day...If we have any questions/ queries/ concerns, he is able to answer them the majority of the time, but he also does not cover up that he does not know the answer to particular questions. He is also very open to discussion that's not necessarily on the topic of the day, if he feels it will be beneficial to our wellbeing and/or education. He is also very open to feedback and every week asks us to tell him 'what went well' and what 'could be improved', and this feedback is always taken into consideration...we really feel listened to....Every day I have spent at the GP practice, I have come away feeling educated and inspired...

